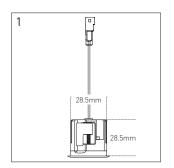
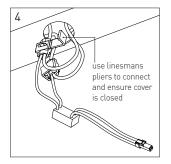
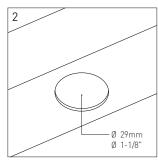
Instruction Sheet

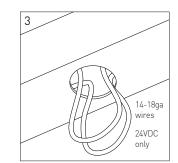
KLIK LEDpod™ XL28 Flat · 24VDC

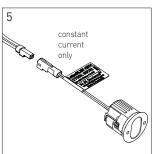


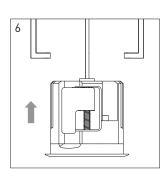












WARNING

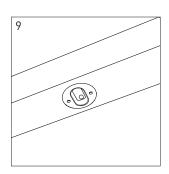
- Risk of fire or electric shock.Disconnect all power before installing
- Disconnect all power before installing or servicing.
 Installation Instruction for qualified
- Installation instruction for qualified electricians only.
 Install per National Electrical Code and
- Install per National Electrical Code and local regulations.
 Read Installation Instructions
- Read Installation Instructions
 completely before installation.
- Failure to follow Installation Instructions may void warranties.

To reduce risk of electric shock turn off the electrical supply before installing or servicing the light fixtures and driver. Failure to do so may result in serious injury and/or damage to the components.

This product must be installed in accordance with the applicable installation code by a person familiar with the construction and operation of the product and the hazards involved.







The light source contained in this luminaire shall only be replaced by the manufacturer or the service agent or a similar qualified person.